**BlackRock**.

# Sustainability goes mainstream

2020 Global Sustainable Investing Survey







# A tectonic shift accelerates

Respondents to BlackRock's first sustainable investing survey reveal that sustainability considerations are increasingly becoming a central aspect of their investment approaches.

About the survey

01

Sustainability is here to stay

04

**Climate is king** 

What respondents are saying

02

A shift in capital allocation

05

A whole portfolio approach

03

The data challenge

06

Fixed income and alternatives set to grow

#### **About the survey**

At the beginning of 2020, BlackRock laid a <u>series of steps</u> to make sustainability a key component of our investment approach. Our actions were driven by an investment conviction that an understanding of sustainability issues is essential to long-term investment performance. That conviction – also held by asset owners representing trillions of dollars globally – is driving a <u>tectonic shift</u> in capital towards sustainable assets.

In order to deepen our understanding of this shift – and how the pandemic would affect it – we recently surveyed our clients around the world. We also sought to understand the main challenges sustainable investing faces and areas where innovation can spur adoption. Respondents included corporate and public pension plans, sovereign wealth funds, insurers, asset managers, endowments, foundations, and global wealth managers. In total, we heard from 425 investors in 27 countries representing an estimated USD25 trillion in assets under management.

**Our findings were clear:** investors recognize the importance of sustainable investing to risk-adjusted returns and are backing up this conviction with their asset allocation plans, though scale of adoption does vary by region.

Respondents are planning to double their sustainable assets under management in the next five years.



Challenges to adoption remain, particularly around the quality and availability of data. But the tectonic shift continues apace, as investors seek to increase their exposure to sustainable assets, with respondents planning to double their sustainable assets under management in the next five years.

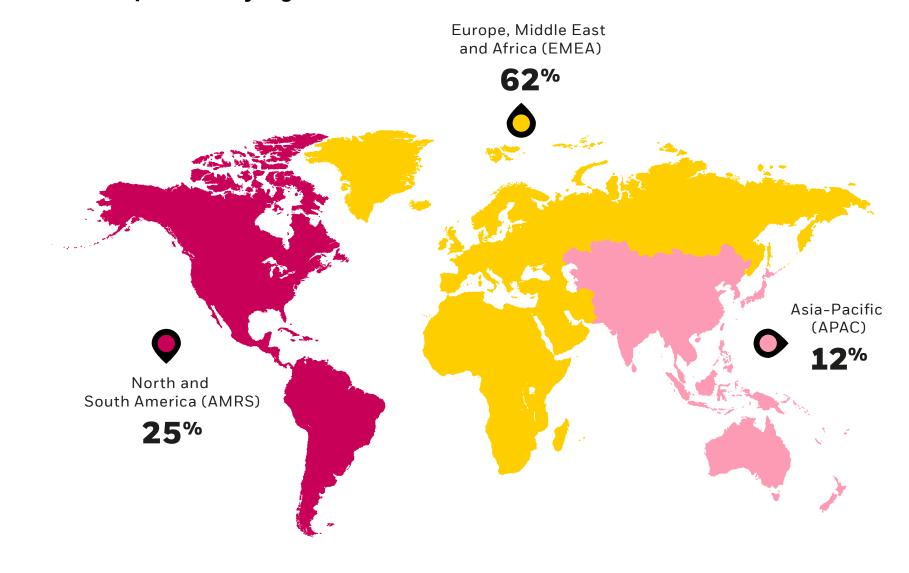
All results included in this report are from BlackRock's Global Client Sustainable Investing Survey, unless otherwise noted. The survey is not intended to be representative of the global populations of Institutional and Wealth Management audiences. Global statistics have accordingly not been weighted to the audience in its entirety. Any opinions expressed reflect our survey and interview results as at the end of September 2020. They are not intended to be a forecast of future events or a guarantee of future results. There is no guarantee that any forecasts made will come to pass. All values are represented in USD. The survey was conducted through a combination of an online survey and telephone interviews, conducted by our research partner Illuminas.

Notes: Europe, Middle East, and Africa (EMEA) region includes respondents from Austria, Belgium, Czech Republic, Denmark, France, Germany, Italy, Luxembourg, Netherlands, Portugal, Spain, Sweden, South Africa, Switzerland, and United Kingdom. Asia-Pacific (APAC) region includes respondents from Australia, Hong Kong, Indonesia, Japan, Philippines, Singapore, South Korea and Thailand. Americas (AMRS) region includes respondents from Brazil, Canada, Colombia, and United States. Government Pension segment includes responses from both government pension plans and official institutions, such as central banks and sovereign wealth funds.

**27** countries

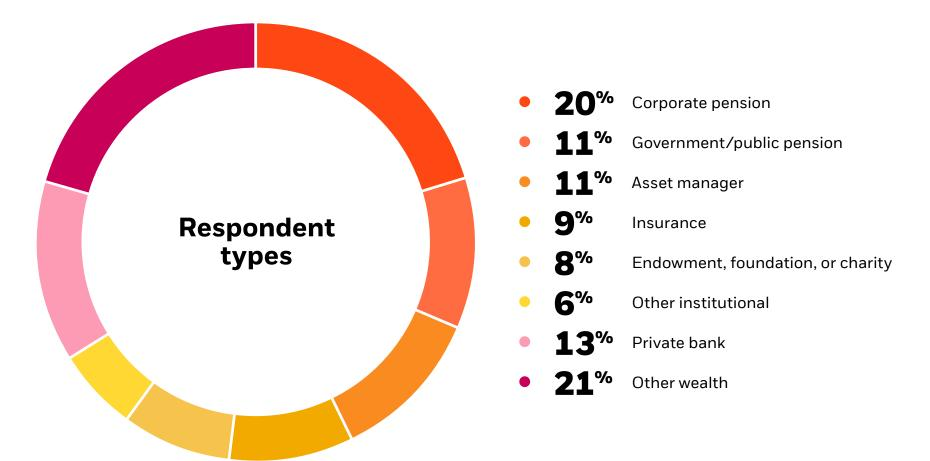
**\$25tn**assets under management

#### Distribution of respondents by region



Base size: Total (425); unweighted. Sample size is 425 throughout unless denoted otherwise. Percentages should sum to 100 +/- 2% due to rounding. BlackRock Global Client Sustainable Investing Survey. July – September 2020.

#### Distribution of respondents by types of participating organizations



Base size: Total (425); Percentages should sum to 100 + - 2% due to rounding. BlackRock Global Client Sustainable Investing Survey. July – September 2020.

## What respondents are saying

01

#### Sustainability is here to stay

Over half of global respondents – 54% – consider sustainable investing to be fundamental to investment processes and outcomes.

Regional differences are key in how investors evaluate sustainability – while it's become the new normal in EMEA, respondents in APAC and Americas appear to be in the early stages of their sustainability journeys.

86% of EMEA respondents have stated that sustainable investing is already – or will become – central to their investment strategies. 57% of respondents in APAC and 47% of respondents in the Americas share this view.



02

#### A shift in capital allocation

Respondents plan to double their sustainable assets under management in the next five years – rising from 18% of assets under management on average today to 37% on average by 2025. Though the rise is most pronounced in EMEA, where respondents expect sustainable AUM is to make up 47% of total assets within five years, respondents in both the Americas and APAC expect sizable increases as well.

The global pandemic does not appear to have hampered this change, with only 3% of respondents expecting to delay their implementation of sustainable investing as a result.

03

#### The data challenge

53% of global respondents cited the poor quality or availability of Environmental, Social, and Governance (ESG) data and analytics as the biggest barrier to deeper or broader implementation of sustainable investing, higher than any other barrier that we tested. This was consistent across all regions.



#### **Climate is king**

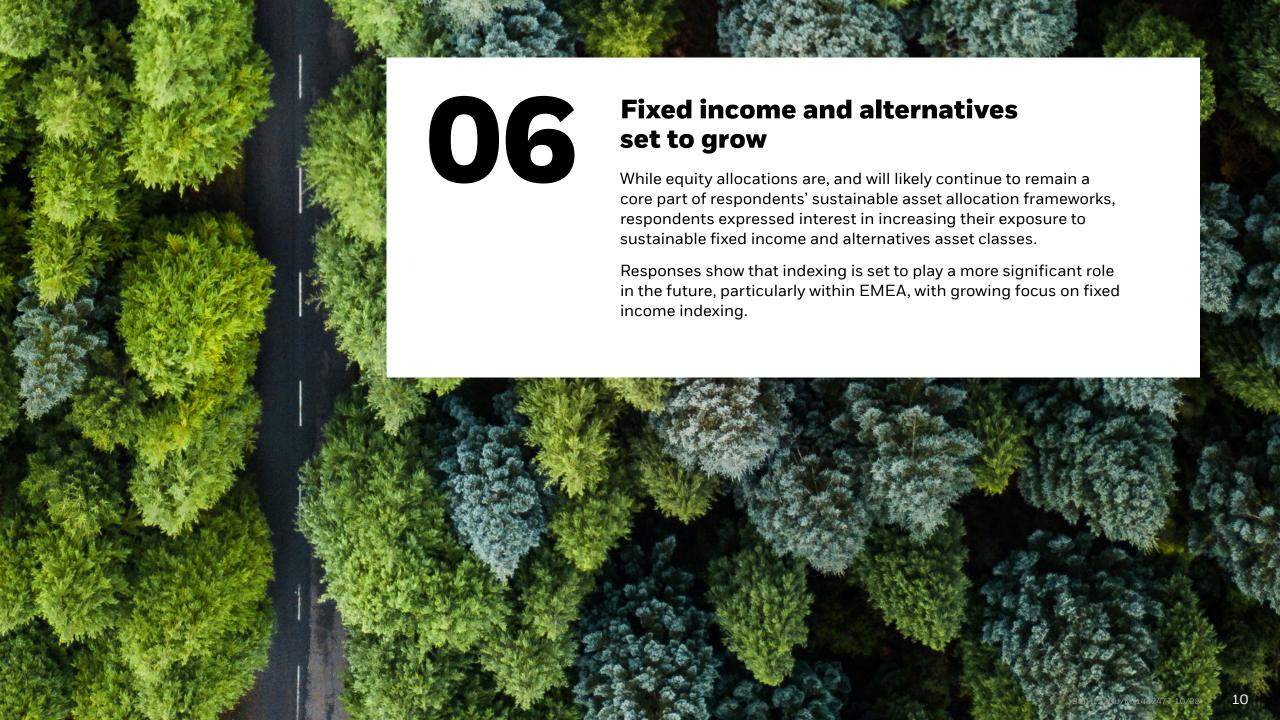
When comparing focus on ESG factors, 88% of global respondents ranked Environment as the priority most in focus amongst those choices today, reflecting the urgency that is presented by climate change.


Furthermore, the Sustainable Development Goals (SDGs) and Paris Accord both offer goal-oriented frameworks to which investors are already aiming. While adoption of these frameworks is currently low, respondents expect adoption to increase.

## 05

#### A whole portfolio approach

ESG integration seems to be the most popular approach to sustainable investing, with 75% of global respondents currently, or considering, integrating ESG into their investment decisions, followed by 65% of respondents who utilize, or who would consider utilizing, exclusionary screens as a key mechanism for expressing their sustainability principles.





**ABOUT THE SURVEY** 

WHAT RESPONDENTS ARE SAYING

SUSTAINABILITY IS HERE TO STAY 01

A SHIFT IN CAPITAL ALLOCATION 02

THE DATA CHALLENGE 03

**CLIMATE IS KING 04** 

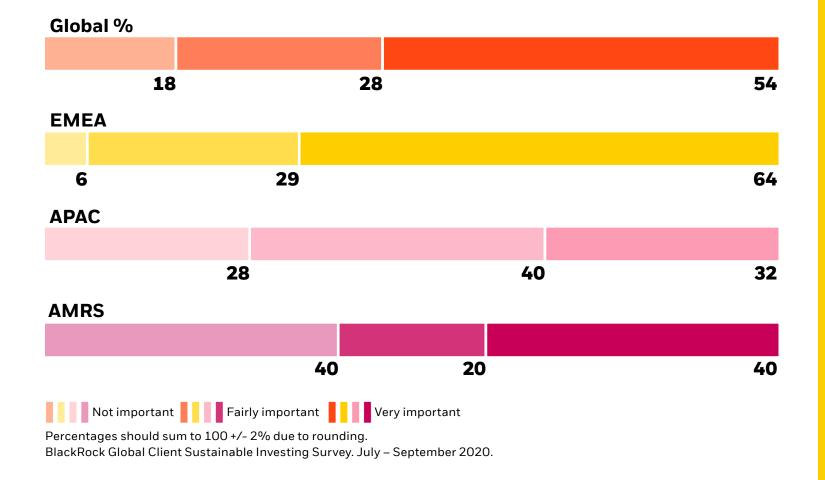
A WHOLE PORTFOLIO APPROACH 05

FIXED INCOME AND ALTERNATIVES SET TO GROW 06

01

Sustainability is here to stay

O1 How important is sustainable investing, or sustainability,in your investment processes and outcomes? (%)



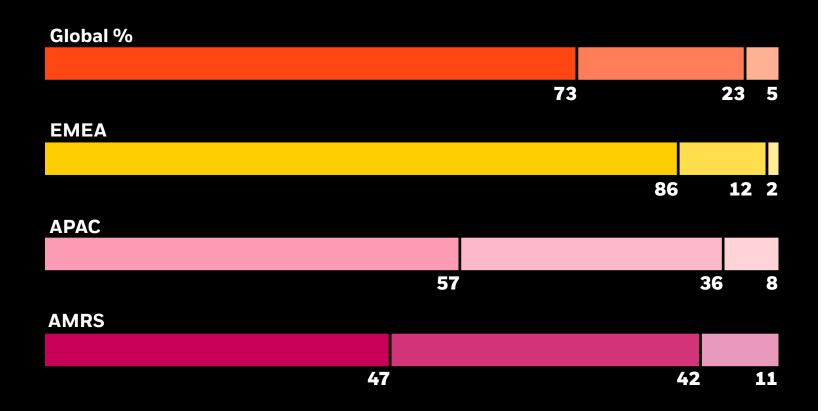
### The importance of sustainability

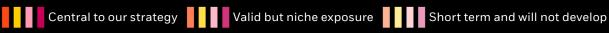
Overall, the majority of respondents globally consider sustainable investing to be important to investment processes and outcomes. It is clear, however, that the degree of importance attached varies considerably across the globe.

In the Americas, 40% of respondents view sustainability as very important, with a similar proportion believing it unimportant.

In EMEA, in contrast, the majority consider sustainable investing to be critically important strategically, with 64% indicating it as their #1 priority or very important, and 94% believe it to be important overall.

#### Which of the following describes your views of the long-termdirection of sustainable investing? (%)





Percentages should sum to 100 +/- 2% due to rounding.

BlackRock Global Client Sustainable Investing Survey. July – September 2020.

## An increasingly important role in EMEA

This sentiment is echoed in respondents' longterm views of sustainable investing. Globally, only 5% of respondents believe sustainable investing to be a short-term trend that will not develop further, but attitudes differ across regions on whether sustainability will be central to overall investment strategies moving forward.

The commitment to sustainability is most pronounced in EMEA with 86% of EMEA respondents expressing that it is already, or will become, central to investment strategy. This should not be surprising, given the long history of responsible investing in the region and the more recent proliferation of sustainability-oriented regulations which have made sustainability a component of the investment process.

### Values and materiality are key drivers of adoption

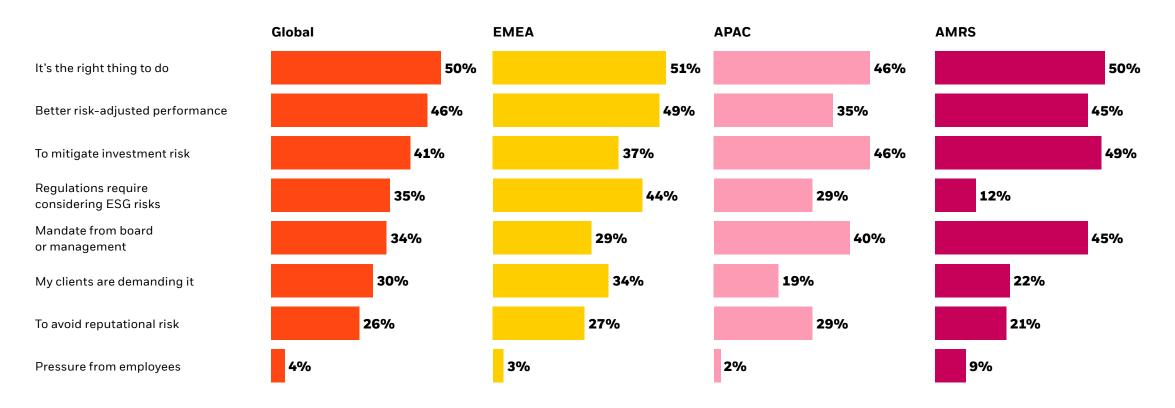
Investors are driven towards sustainable investing by a variety of factors – but the notion that it's the "right thing to do" rings true across all regions. Yet, while values-based drivers are important, they are rarely the sole driver.

The increased understanding that sustainable investing can lead to the dual benefit of better risk-adjusted performance compared to traditional portfolios, and mitigated investment risk, has also significantly shifted investors towards sustainability. Notably, we see these two factors carrying weight in the Americas.

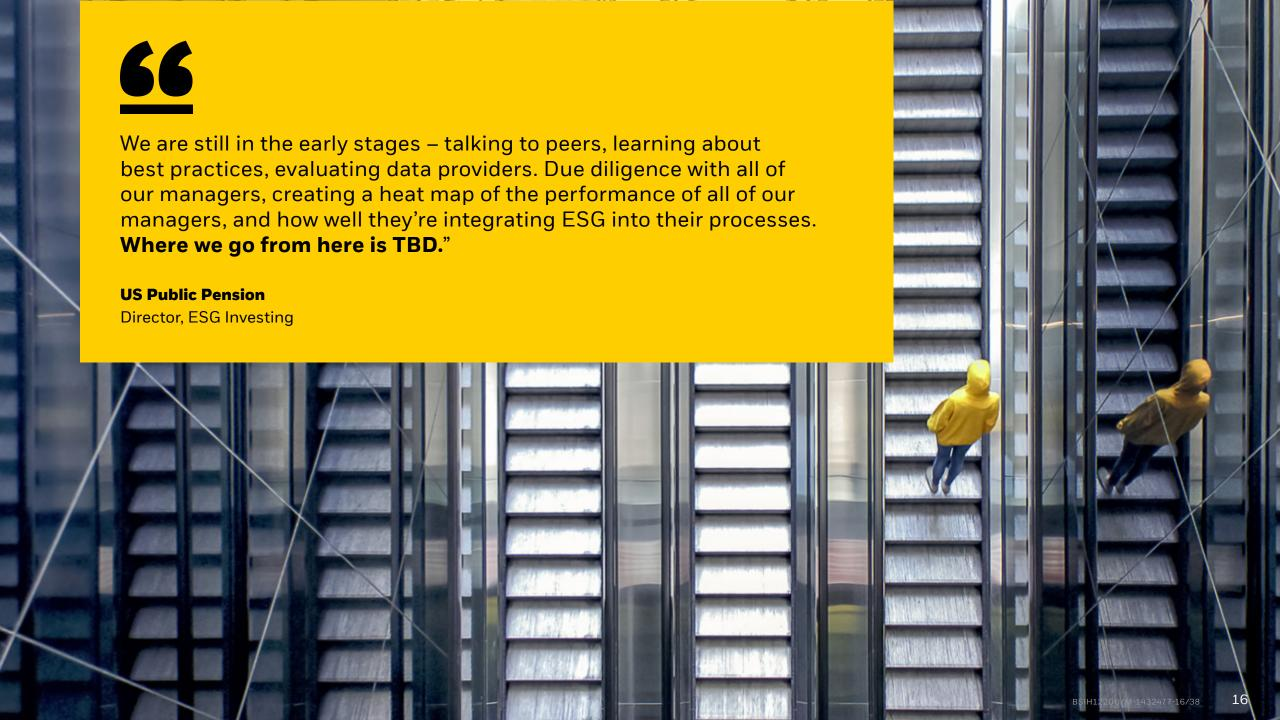
44% of respondents in EMEA are also driven by regulations which require the consideration of ESG risks, compared to only 12% of respondents in the Americas and 29% in APAC. Goldman Sachs Investment Research Data shows us that as of December 2019, there were 338 standalone ESG regulations and policies in EMEA, compared to 79 in Asia and only 23 in North America.


The notion that it's the "right thing to do" rings true across all regions.

#### **03** What are the top three drivers of your adoption of sustainable investing?



Base size: Respondents who have sustainable investment activities in progress or plan to (395). Respondents selected up to three responses. BlackRock Global Client Sustainable Investing Survey. July – September 2020.





**ABOUT THE SURVEY** 

WHAT RESPONDENTS ARE SAYING

SUSTAINABILITY IS HERE TO STAY 01

A SHIFT IN CAPITAL ALLOCATION 02

THE DATA CHALLENGE 03

**CLIMATE IS KING 04** 

A WHOLE PORTFOLIO APPROACH 05

FIXED INCOME AND ALTERNATIVES SET TO GROW 06

02

## A shift in capital allocations

## 2020 has been a record setting year for organic asset growth in sustainable strategies

From January 1, 2020 to September 30, 2020, USD203 billion flowed into ESG funds. The global pandemic has in some ways supercharged this shift.

We asked the respondents what kind of impact the pandemic may have had on their investment approach. By and large, investors who had already embarked on the sustainability journey indicated no change in their approach, and 20% said it would accelerate their plans – pointing to a greater awareness that sustainable companies can be more resilient to shocks. Only 3% of respondents said their sustainable investing plans would be delayed as a result of COVID-19.

USD203 billion has flowed into ESG funds this year.







There has been a profound increase in investor and advisor interest in ESG. We think the investor demand is driven by ESG resilience, and the advisor demand is driven by both resilience and use of ESG as a new tool for client engagement."

It has reinforced our belief that sustainable investing is simply good business and helps to avoid exposure to risks that we should not be taking on behalf of the members of the pension plan, whose time horizon is very long term."

We have become even more interested in sustainable investing. We have taken our current experience of a global pandemic to come to the realization that long-term issues such as ESG can have immediate and short-term impact. As such, it cannot be put off until later."

#### **US Service Provider**

Head of Sustainable Investing

#### **UK Investment Consultancy**

**Financial Advisor** 

#### **US Corporate Pension Plan**

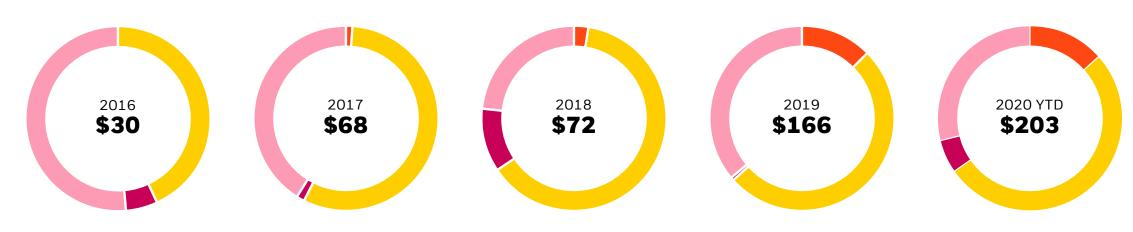
**Investment Director** 

#### Growth of sustainable investing over time

#### AUM by region (USD billions)



#### Net New Business by region (USD billions)



Others includes Canada, Latin America and APAC.

EMEA Other Cross Border

BlackRock Sustainable Investing, with data from Broadridge and Simfund. January 1, 2016 - September 30, 2020.

What percentage of your assets are invested sustainably in 2020?And what is your estimate for the percentage of assets under management that will be invested sustainably by 2025?



Represents average values. BlackRock Global Client Sustainable Investing Survey. July – September 2020. Sustainable investments are defined as portfolios which have a distinct ESG objective (such as thematic or impact), apply exclusionary screens, or optimize towards ESG. It does not include ESG-integrated portfolios, company engagement or proxy voting. For illustrative purposes only. There is no guarantee that any forecasts made will come to pass.

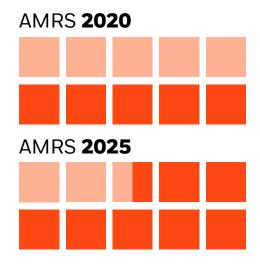
## An acceleration of sustainable assets

This year's momentum is poised to continue, with a story of growth across regions. While likely growth in sustainable assets remains strongest in EMEA, with 81% of respondents anticipating allocations being higher by 2025, it is also markedly evident in APAC and Americas, where current adoption of sustainable investing is generally lower, but where respectively 56% and 49% anticipate increased allocations.

Globally, respondents plan to double their sustainable assets under management, on average, by 2025.

#### Investing now and in the future


Almost half of the Americas respondents currently have no allocations to sustainable investments.



By 2025, that will fall to one-quarter.

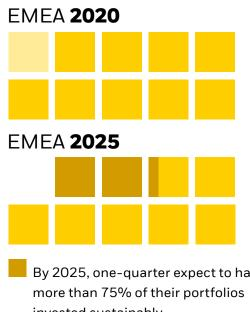
One in three in APAC currently have no sustainable allocations.



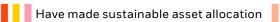


By 2025, that will fall to one in ten.

One in ten in EMEA currently have no sustainable allocations.




By 2025, one-quarter expect to have invested sustainably.





Have no sustainable asset allocation

BlackRock Global Client Sustainable Investing Survey. July - September 2020. For illustrative purposes only. There is no guarantee that any forecasts made will come to pass.



**ABOUT THE SURVEY** 

WHAT RESPONDENTS ARE SAYING

SUSTAINABILITY IS HERE TO STAY 01

A SHIFT IN CAPITAL ALLOCATION 02

THE DATA CHALLENGE 03

**CLIMATE IS KING 04** 

A WHOLE PORTFOLIO APPROACH 05

FIXED INCOME AND ALTERNATIVES SET TO GROW 06

03

## The data challenge



### Adoption ramps up, but data remains a key challenge

There is no doubt that the quality and availability of data has significantly increased in the last decade, allowing investors to make more informed investment decisions as a result. According to the Governance & Accountability Institute, only 20% of S&P companies were reporting ESG metrics in 2011 – that number ballooned to 90% by the end of 2019.

Yet, there is considerable agreement across the industry that this is an area that requires further focus and emphasizes the need for companies to disclose sustainability metrics according to consistent frameworks.

53% of global respondents cited the "poor quality or availability of ESG data and analytics" as their biggest barrier to adopting sustainable investing, higher than any other barrier that we tested. This was followed by "poor quality of sustainability investment reporting" as the next greatest challenge.

Within ESG data, 54% of respondents agree that standardized ESG measurement and methodology is the area that requires the most development.

To understand how BlackRock is working to increase industry standardization see our commentary on Sustainability Reporting: Convergence to Accelerate Progress.





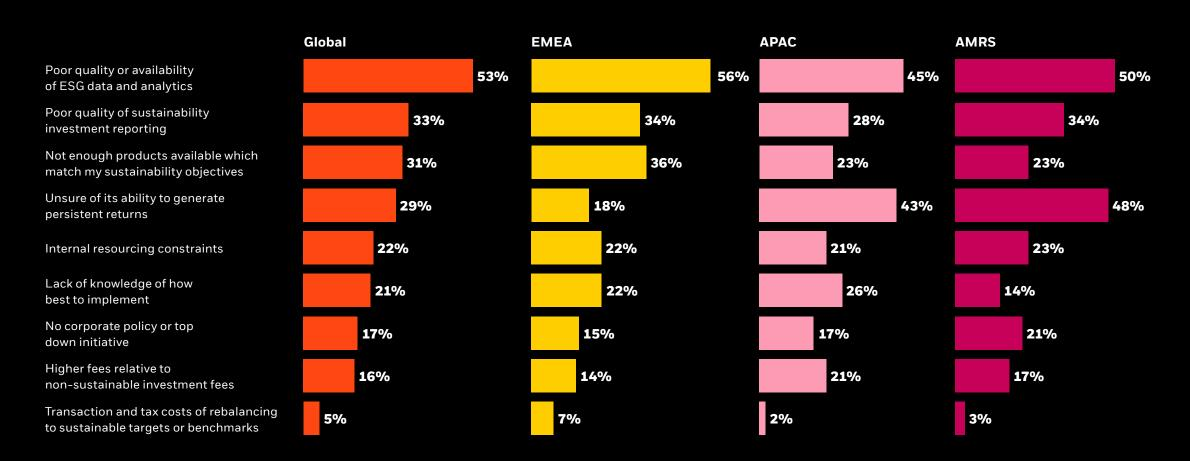
I think that the quality of ESG assessment companies and the assessment of their sustainability will become more sophisticated and it will converge on a commonly understood framework. That may be a government regulator-mandated framework, or it may be that there are two or three players who begin to dominate the market in such analysis, and their frameworks become the gold standard, and everybody buys into them."

#### **UK Master Trust Provider**

**Investment Director** 

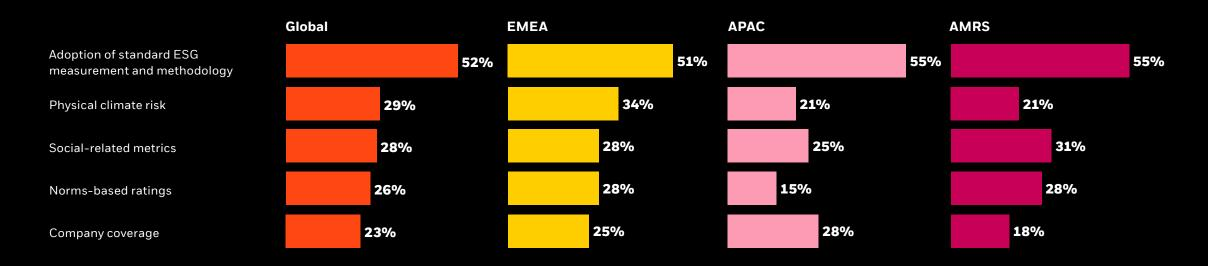
#### ESG data, analytics, and reporting remain key hurdles

#### **05** What are your biggest challenges to adopting sustainable investing?



#### **Need for standardization**

**06** Which three areas of ESG data and ratings need the most development?



Respondents selected up to three responses.

BlackRock Global Client Sustainable Investing Survey. July – September 2020.

#### **Balancing concerns**

Beyond data and reporting challenges, 31% of respondents cite a lack of investment options which can match their sustainability objectives as a top barrier. Only 16% cite higher fees relative to non-sustainable products as a key hurdle.


As investor familiarity with sustainability increases, questions about performance persist, particularly in APAC and the Americas. 43% and 48%, respectively, cite uncertainty on the ability of sustainable investing to generate persistent returns as a top barrier, compared with 18% of EMEA respondents. This is not to suggest that EMEA respondents are happy to sacrifice returns for values – as seen earlier, engagement with sustainability is not more valuesdriven in EMEA than in APAC or the Americas. Rather it suggests that EMEA, with its relatively deeper engagement with sustainable investing and more advanced regulation, is further advanced in looking at the data.

31%

of respondents believe that there are insufficient products available which can match their sustainability objectives

**16**%

of respondents who believe sustainable products attract higher fees cite this as a barrier to adoption



**ABOUT THE SURVEY** 

WHAT RESPONDENTS ARE SAYING

SUSTAINABILITY IS HERE TO STAY 01

A SHIFT IN CAPITAL ALLOCATION 02

THE DATA CHALLENGE 03

**CLIMATE IS KING 04** 

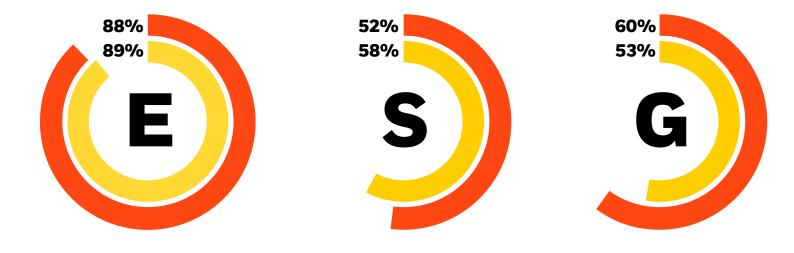
A WHOLE PORTFOLIO APPROACH 05

FIXED INCOME AND ALTERNATIVES SET TO GROW 06

04

Climate is king

### Please rank the focus of your sustainable investment activity to date. And please rank the likely focus of your sustainable investment activity over the next 3-5 years.



Focus to date Likely focus over next 3-5 years

Respondents were asked to rank each option. Represents the top two priorities among those that currently or plan to focus on E, S, or G priorities. Base: Respondents who currently focus on E, S, or G priorities (298). Respondents who to plan to focus on E, S, or G priorities in future (324). BlackRock Global Client Sustainable Investing Survey. July - September 2020. For illustrative purposes only. There is no guarantee that any forecasts made will come to pass.

## Focus on E, S, & G is evolving


Survey responses show that climate change is perceived as the most urgent issue that investors wish to address.

When asked to rank their focus on E, S, and G today and in the future, 88% of global respondents ranked Environment as the priority most in focus today. Over the next 3-5 years, we see climate remaining king but with a growing emphasis on Social. This may in part be due to greater societal awareness that has stemmed from COVID-19 and from other developments nationally and internationally; and in part due to greater transparency by companies on these Social issues.


Respondents are also increasingly looking to express their environmental investment objectives through the lens of the Sustainable Development Goals ("SDGs"). Globally, 66% of respondents align their investments with the SDGs or are looking to do so. This trend is most pronounced in EMEA, where 70% of respondents already align, or plan to align, their investments with the SDGs.

Among the 17 Goals, respondents are looking to primarily focus on SDGs 13 and 7, continuing their focus on climate change.

#### **18** To which goals do you currently or do you plan to allocate?



Base Size: Respondents who currently implement or plan to implement SDGs in the future (171). BlackRock Global Client Sustainable Investing Survey. July - September 2020



**ABOUT THE SURVEY** 

WHAT RESPONDENTS ARE SAYING

SUSTAINABILITY IS HERE TO STAY 01

A SHIFT IN CAPITAL ALLOCATION 02

THE DATA CHALLENGE 03

**CLIMATE IS KING 04** 

A WHOLE PORTFOLIO APPROACH 05

FIXED INCOME AND ALTERNATIVES SET TO GROW 06

05

A whole portfolio approach

### ESG integration is the most popular approach to sustainable investing

75% of global respondents currently use, or would consider using, ESG integration to incorporate sustainability into their portfolios. 65% of global respondents favor the use of exclusionary screens as a key mechanism in sustainable investing.

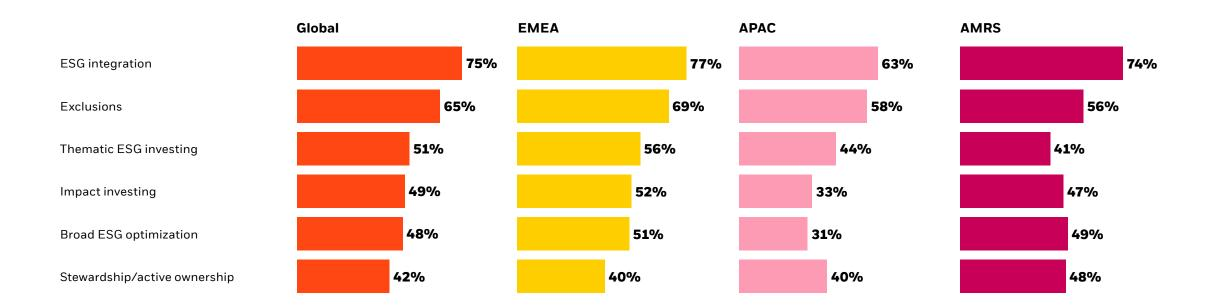
In addition to ESG integration and exclusions, EMEA investors favored more ESG outcome oriented approaches such as thematic ESG or impact investing solutions. 52% of EMEA respondents chose impact investing, compared to 33% of APAC respondents and 47% in the Americas.

The Americas was the region that most favored active ownership and stewardship as a key sustainable investing approach, with 48% of Americas choosing this option compared to 40% each in the other regions.

**56%** of EMEA respondents favor thematic funds

#### Comparison of ESG approaches

**O9** Which of the following approaches do you use, or would you use, to incorporate sustainability related factors into your investments?



#### **Glossary**

#### **ESG** integration

The practice of explicitly incorporating environmental, social, and governance information into investment decisions.

#### **Exclusions**

Adoption of negative screen/criteria that exclude specific companies and/or sectors associated with objectionable activities.

#### Thematic ESG investing

Approach that selects issuers to be included in the portfolio based on specific E, S, or G objectives.

#### **Impact investing**

Investing in companies or organizations that contribute measurable positive ESG or Sustainable Development Goal outcomes, alongside financial returns.


#### Broad ESG optimization

Selection strategy that prioritizes companies with the highest ESG Score.

#### Stewardship / active ownership

Constructive dialogue with issuers and/or exercise of voting rights on sustainability issues.

Base size: Respondents who have sustainable investment activities in progress or planned (395). BlackRock Global Client Sustainable Investing Survey. July – September 2020.



**ABOUT THE SURVEY** 

WHAT RESPONDENTS ARE SAYING

SUSTAINABILITY IS HERE TO STAY 01

A SHIFT IN CAPITAL ALLOCATION 02

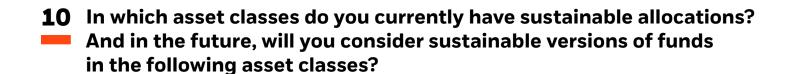
THE DATA CHALLENGE 03

**CLIMATE IS KING 04** 

A WHOLE PORTFOLIO APPROACH 05

FIXED INCOME AND ALTERNATIVES SET TO GROW 06

CC Fixed income and alternatives set to grow



	Public equity		Fixed income		Illiquid alternatives		Liquid alternatives	
	Now	Future	Now	Future	Now	Future	Now	Future
Global	63%	66%	42%	61%	36%	56%	6%	15%
EMEA	78%	79%	51%	72%	39%	65%	6%	15%
APAC	42%	47%	30%	49%	30%	42%	6%	17%
AMRS	34%	45%	24%	38%	32%	42%	7%	14%

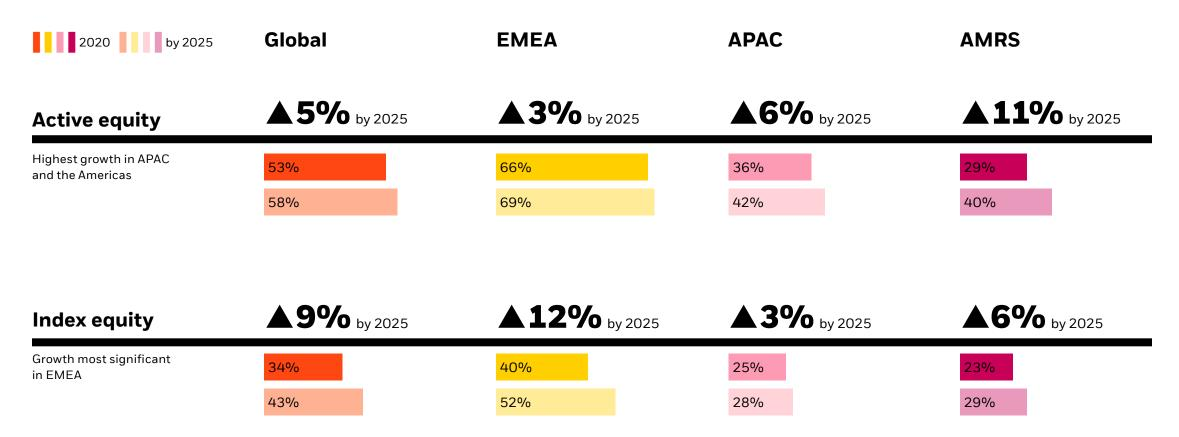
# Respondents look to increase their investment allocations to fixed income and alternatives in the future

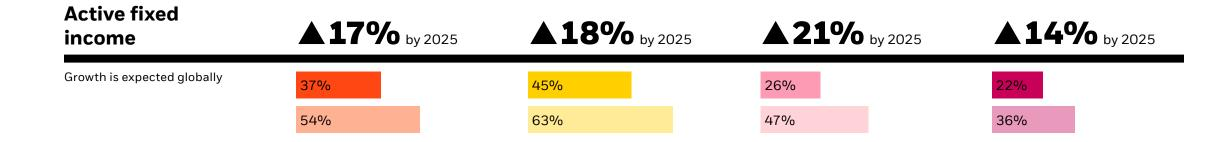
Responses in this survey show that sustainable investing to date has focused on public equity investment solutions. While this appears to remain a central part of their asset allocation frameworks in the future, respondents expressed interest in sustainable fixed income and alternatives asset classes.

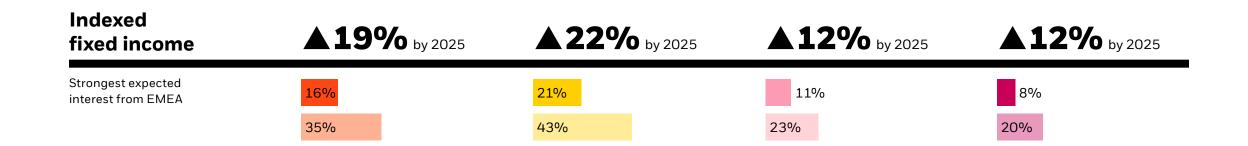
Globally, 42% of respondents allocate to sustainable fixed income today compared with over 60% who will consider investing in this asset class in the future. For illiquid alternatives, this is expected to move from 36% who allocate today to 56% who will consider using this asset class in the future.

#### Increased interest in indexing

In which asset classes do you currently have sustainable allocations? And in thefuture, will you consider sustainable versions of funds in the following asset classes?







BlackRock Global Client Sustainable Investing Survey. July – September 2020. For illustrative purposes only. There is no guarantee that any forecasts made will come to pass.

#### **Important information**

#### **About the survey**

This material is intended for information purposes only, and does not constitute investment advice, a recommendation or an offer or solicitation to purchase or sell any securities, funds or strategies to any person in any jurisdiction in which an offer, solicitation, purchase or sale would be unlawful under the securities laws of such jurisdiction. The opinions expressed are as of November 2020 and are subject to change without notice. Reliance upon information in this material is at the sole discretion of the reader. Investing involves risks.

In the **UK and inside the EEA**: Issued by BlackRock Investment Management (UK) Limited, authorized and regulated by the Financial Conduct Authority. Registered office: 12 Throgmorton Avenue, London, EC2N 2DL. Tel: + 44 (0)20 7743 3000. Registered in England and Wales No. 2020394. For your protection telephone calls are usually recorded. BlackRock is a trading name of BlackRock Investment Management (UK) Limited. Please refer to the Financial Conduct Authority website for a list of authorized activities conducted by BlackRock. In the event where the United Kingdom leaves the European Union without entering into an arrangement with the European Union which permits firms in the United Kingdom to offer and provide financial services into the European Union ("No Deal Brexit Event"), the issuer of this material is: BlackRock Investment Management (UK) Limited for all outside of the European Economic Area; and BlackRock (Netherlands) B.V. for in the European Economic Area, however, prior to a No Deal Brexit Event and where a No Deal Brexit Event does not occur, BlackRock Investment Management (UK) Limited will be the issuer.

For investors in Israel: BlackRock Investment Management (UK) Limited is not licenced under Israel's Regulation of Investment Advice, Investment Marketing and Portfolio Management Law, 5755-1995 (the "Advice Law"), nor does it carry insurance thereunder.

In the **U.S. and Canada**, this material is intended for public distribution.

In Latin America: No securities regulator has confirmed the accuracy of any information contained herein. The provision of investment management and investment advisory services is a regulated activity in Mexico thus is subject to strict rules. For more information on the Investment Advisory Services offered by BlackRock Mexico please refer to the Investment Services Guide available at www.blackrock.com/mx

In Singapore, this is issued by BlackRock (Singapore) Limited (Co. registration no. 200010143N). This advertisement or publication has not been reviewed by the Monetary Authority of Singapore.

In Hong Kong, this material is issued by BlackRock Asset Management North Asia Limited and has not been reviewed by the Securities and Futures Commission of Hong Kong.

In **South Korea**, this is issued by BlackRock Investment Management (Korea) Limited. For information or educational purposes only, not for reuse, redistribution, or any commercial activity, and does not constitute investment advice or an offer or solicitation to purchase or sells in any securities or any investment strategies.

In Taiwan, independently operated by BlackRock Investment Management (Taiwan) Limited. Address: 28F., No. 100, Songren Rd., Xinyi Dist., Taipei City 110, Taiwan. Tel: (02)23261600.

In Japan, this is issued by BlackRock Japan. Co., Ltd. (Financial Instruments Business Operator: The Kanto Regional Financial Bureau. License No375, Association Memberships: Japan Investment Advisers Association, the Investment Trusts Association, Japan, Japan Securities Dealers Association, Type II Financial Instruments Firms Association.) For information or educational purposes only, not for any commercial activity, and does not constitute investment advice or an offer or solicitation to purchase or sells in any securities or any investment strategies. All products and services provided by BlackRock Japan are not guaranteed its principal.

In **Australia**, issued by BlackRock Investment Management (Australia) Limited ABN 13 006 165 975 AFSL 230 523 (BIMAL). The material provides general information only and does not take into account your individual objectives, financial situation, needs or circumstances.

In **China**, this material is provided for informational or educational purposes in People's Republic of China ("PRC", for such purposes, excluding Hong Kong, Macau and Taiwan) only and does not constitute a solicitation of any securities or BlackRock funds.

© 2020 BlackRock, Inc. All Rights Reserved. BLACKROCK is a trademark of BlackRock, Inc. or its subsidiaries in the United States and elsewhere. All other trademarks are those of their respective owners.

351550-EN-1120

