

2021 Investment Outlook

A macroeconomic and asset allocation framework



This document is intended only for Qualified investors, Professional Clients, Qualified Clients/Sophisticated Investors (as defined in the Important information at the end); for Institutional Investors only in the United States and Australia; for Professional Investors in Hong Kong; in Japan for Qualified Institutional Investors; in Switzerland for Qualified Investors; in New Zealand for wholesale investors (as defined in the Financial Markets Conduct Act), In Canada, the document is intended only for accredited investors as defined under National Instrument 45-106. It is not intended for and should not be distributed to, or relied upon, by the public or retail investors. Please do not redistribute this document.



Kristina Hooper Chief Global Market Strategist

Introduction

The year 2020 saw the global economy plunged into economic turmoil. Unlike many past crises, this one was unique in that it was not economic in origin but started as a health crisis. The COVID-19 pandemic rapidly impacted the economy through lockdowns across the globe, which stymied economic activity and caused an unprecedented destruction of demand. Given these circumstances, we recognize that the shape of economic growth in the coming year is dependent on a wide variety of factors, including: infection rates, fiscal policy, monetary policy, public health policy including the severity - or "stringency" - of lockdowns, progress towards the development of therapies and a vaccine, and consumer and business confidence.

To address the breadth of possibilities that lie ahead in this environment, we at Invesco brought some of our experienced investment professionals and thought leaders together to create an outlook for 2021 - a base case, an upside scenario and a downside scenario. Our goal is to provide you with a range of possibilities, enabling you to select the scenario that aligns most closely with your expectations for the coming year. To provide a broader perspective we have addressed these scenarios on both a global basis and with respect to specific economies - the United States, the eurozone and China. We begin first with an assessment of the macro outlook, followed by the investment implications we see tied to see these conditions.

What we have learned thus far

An economy's ability to manage the spread of the virus is critical to its economic recovery in the absence of a vaccine. East Asia - in particular, China, Japan and South Korea - has managed the virus well as a result of targeted lockdowns and coordinated social efforts. Much of the developed world and many emerging markets, on the other hand, have struggled to contain the pandemic. This difference is reflected in economic activity: those countries that have effectively curtailed the virus have been less impacted economically. We must also recognize that even in the absence of lockdowns, economic activity can be impacted by a rise in infections, which can impact confidence and result in behavioral shifts in consumption.

We have also learned that the pandemic has disproportionately impacted the services industry versus the manufacturing industry due to social distancing measures and changes in behavior. We expect this pattern is likely to continue until a vaccine is developed and distributed.

This recovery has also demonstrated the importance of policy support throughout this crisis for both economies and markets. Across the globe, countries have enacted significant fiscal spending programs; as a result, the economic recovery has been relatively strong in a number of economies. Some economies have run the risk of not providing adequate fiscal stimulus, especially some emerging markets economies.

Major central banks around the world have provided even greater monetary policy support, undertaking a range of policies to support economies including a massive expansion of their balance sheets through large-scale asset purchases. In addition to impacting the economy, this has had a substantial impact on capital markets.

Our Base Case

Our base case scenario projects that the global economy continues to recover albeit unevenly and at a slower pace. COVID-19 had an extremely negative impact on the Chinese economy, but its recovery is well underway. We expect China to outperform given its better control of the virus, while the US and Eurozone are likely to experience pauses in their respective re-openings given our expectation of partial lockdowns - although some fiscal stimulus will continue to support activity. Our assumption in this scenario is that an effective vaccine will be developed and rolled out in the back half of 2021. In this environment, we expect the goods economy will continue to outpace services earlier in the year until the rollout of a vaccine in the second half of 2021, when services rebounds more robustly.

Our Upside Case: "V" for Accelerated Vaccine

In this scenario, the global economic recovery is more robust, led by China but with other economies participating more quickly due to the development and distribution of a vaccine in the first half of 2021. We also assume greater fiscal stimulus in this scenario affords a faster recovery.

Our Downside Case: Double-Dip

In this scenario, we assume multiple waves of the virus which are difficult to control, requiring renewed national lockdowns in many countries and weighing down the global economy. In this scenario, we assume fiscal and monetary stimulus is too slow and inadequate as the political will and fiscal space for these policy actions prove to be less than in 2020.

Asset Allocation Recommendations

These three scenarios in turn dictate our asset allocation views:

In our base case scenario, we expect equities to outperform fixed income as growth moves above trend, the global earnings cycle recovers, and risky assets are supported by ample money supply growth. Gradual reopening of face-to-face sectors to favor cyclicals, value and small/mid cap stocks, also supported by attractive valuations and rising bond yields. Improving risk appetite and a depreciating US dollar drives outperformance in emerging market (EM) equities over developed markets (DM). Currency and local market valuations favor DM ex-US over US equities, supported also by cyclical outperformance in 2021 and a rotation away from growth into value sectors and regions. In fixed income, we believe credit markets have room for additional spread compression and may offer attractive risk-adjusted returns. Global yield curves may steepen with gradually rising bond yields but remain well-anchored by asset purchase programs and low inflation expectations. Real assets are expected to do well with low and stable inflation.

In our upside scenario, we would take a more 'risk on' approach, expecting equities to more dramatically outperform fixed income. Given our assumption that a vaccine will be developed more quickly, we would expect cyclicals, value and small/mid cap stocks to begin to perform well earlier in 2021.

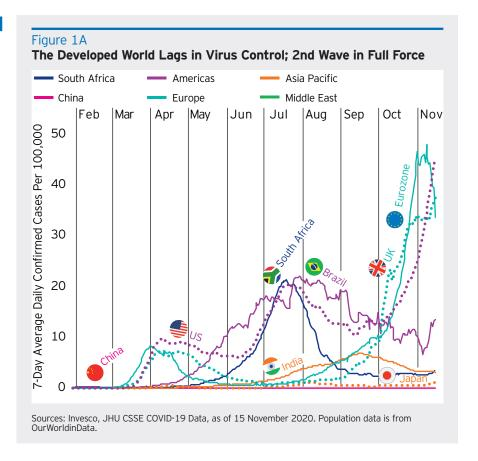
In our downside scenario, we would take a more 'risk off' approach, expecting fixed income to outperform equities. Within equities, we would favor defensives, given our expectation that it will take longer for the development of a vaccine. Within fixed income, we would favor US Treasuries, credit and longer duration bonds. In this environment, we would favor the US dollar versus other currencies.

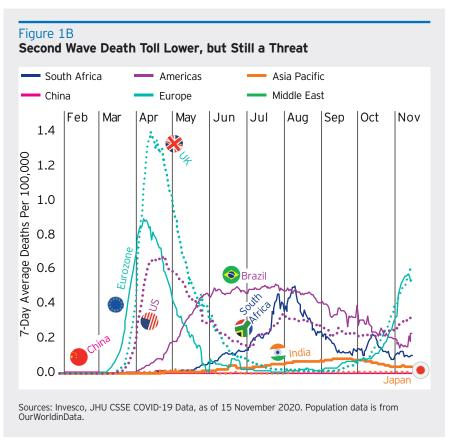
An Overview of the Pandemic: The Totals

Population-adjusted sums reveal the extent of the spread of virus

This crisis, unlike most others that have occurred in the past, is not economic in origin. Lockdowns and the behavioral shifts in consumption - both from households and businesses - will stunt any recovery, and the main factor that defines these effects is the degree of the spread of the virus.

Until the virus abates, we expect the economic recovery from the COVID-19 pandemic to progress in fits and starts.

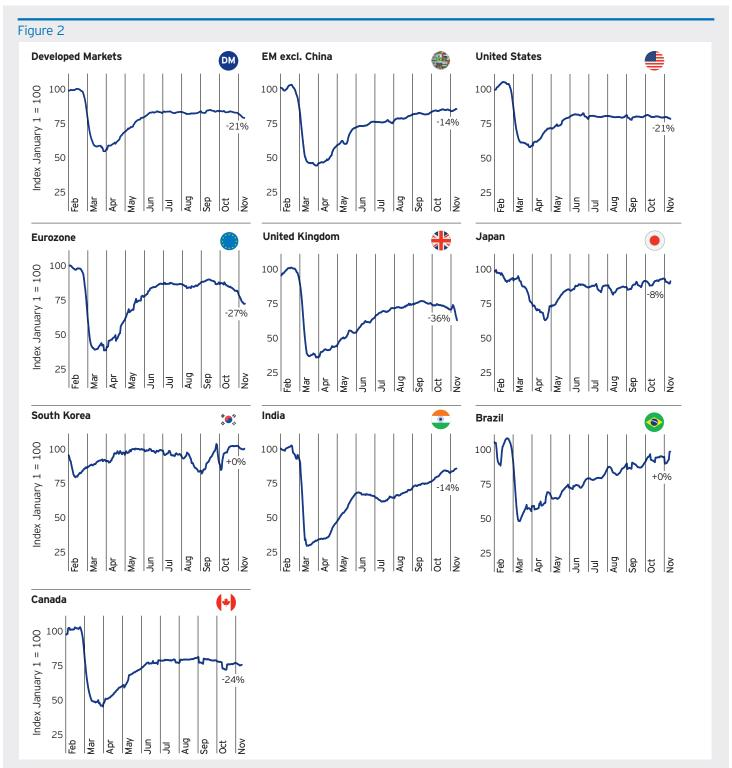




Until COVID-19 Abates, "Normal" Activity Likely to be Depressed

Using measures of the movement of people as a demand proxy indicates a large gap from normal

We look to high frequency indicators of demand to gauge the progression of the recovery. Here, we highlight mobility as an approximation of the gap between current and "normal" activity, especially in industries requiring face-to-face interactions.



The 7-Day Average Mobility is the Google mobility trends indices. These show how visits and length of stay at different places vary compared to a 100 basis, measured as the median value for the corresponding day of the week, during the 5-week period 3 Jan to 6 Feb 2020. The "average" above is the simple average of retail & recreation, workplace, transit stations, and grocery & pharmacy series. "Eurozone", "Developed Markets" and "EM excl. China" are the mobility indices for each country, weighted according to their 2019 GDP. Sources: Google, MSCI, Macrobond and Invesco. As of 15 November 2020. Mobility data published with a one-week lag.

Reimposition of Lockdowns Impacts Services More Than Manufacturing

Purchasing managers indices signal that services suffer first and most

The recovery to date has largely played out in the goods economy much more than in services, as consumers can carry on with purchases from home while other activities requiring face-to-face interactions, such as leisure and travel, are more challenging to resume.

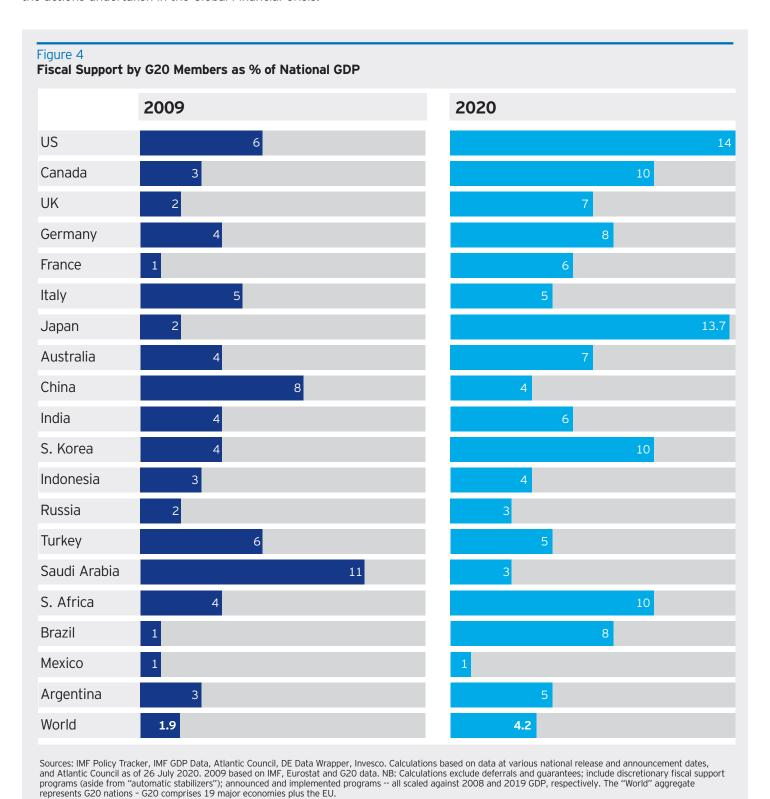


2020 Fiscal Easing Far Outstrips 2009, Supporting Recovery

However, amount varies across regions, pointing to divergent growth

Investors fearful of the current macro environment would do well to look to policy as a guide to the rapid bounceback in markets.

Countries across the globe have enacted outsize fiscal spending programs to carry economies through the virus, far surpassing the actions undertaken in the Global Financial Crisis.



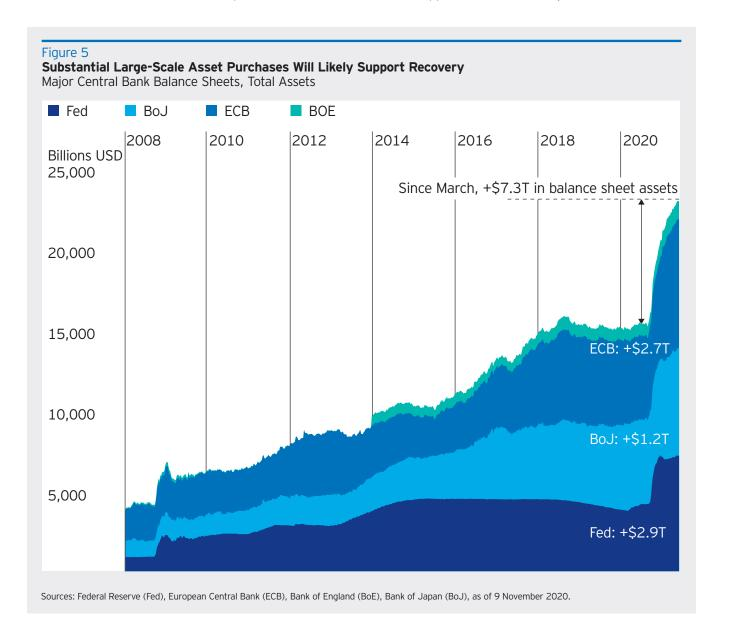
Monetary Policy in the Driver's Seat

Emergency monetary programs are pumping cash into banks

In addition to the large fiscal policy support that governments have put forward, major central banks are also undertaking a range of policies to support economies.

As part of this, central banks have resumed their balance sheet expansions via large-scale asset purchases.

This additional cash in banks has helped ease financial conditions to support economic activity.

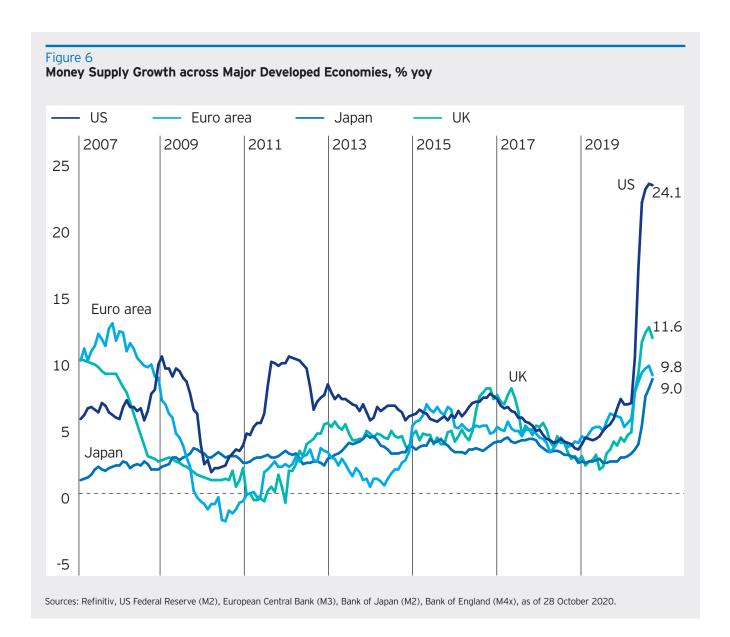


Broad Money Growth Has Surged Across the Developed World

If not curtailed, this will raise spending and later inflation

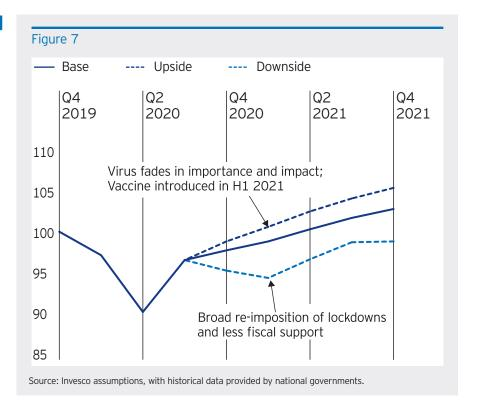
A recent dramatic uptick in money supply has stoked inflation fears.

The US outpaces developed market peers - but all are up substantially.



Implications for World GDP

Our base, upside and downside scenarios for 2021 call for a policy-fueled recovery, led by China



Base Case...

- China outperforms. US and Eurozone pause their reopening with partial lockdowns, while fiscal and monetary policy continue to support activity.
- Manufacturing continues to lead, while a recovery in service sectors transpires, assuming a vaccine is rolled out broadly in H2 2021.

"V" for Accelerated Vaccine...

- In our assessment of upside risks, we assume a vaccine is approved early and broadly in use in H1 2021, driving a faster recovery.
- We also incorporate further expansionary fiscal policy actions.

Double-Dip...

- Downside risks include severe secondary waves, requiring renewed national lockdowns in many countries.
- Concurrently, the benefits of fiscal and monetary support are delayed as in during the first wave.
- Political will and fiscal space for these policy actions proves to be less than in 2020.

The Upside and Downside Risks for Major Economies

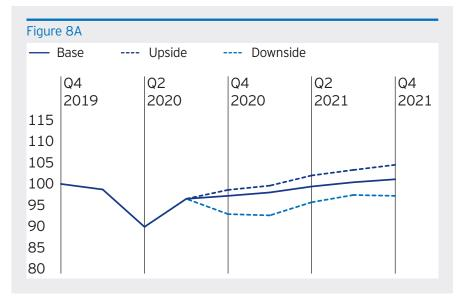
We anticipate that the US and Europe will recover in fits and starts, while China begins the year on strong footing

US

Base Case - The current resurgence of the virus slows reopening and dampens spending but proves to be short-lived. Reopening resumes in Q2/Q3 aided by further fiscal support. Confidence is aided by the rollout of a vaccine in H2 2021.

"V" for Vaccine - Renewed fiscal support and a vaccine rollout in H1 2021 enable comprehensive reopening and rapid recovery.

Double-Dip - Multiple waves require extensive lockdowns amid insufficient fiscal support. A vaccine is not available through the entirety of the forecast period.

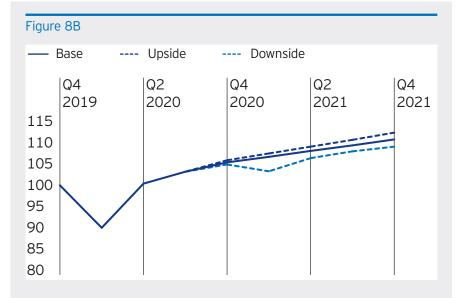


China

Base Case - China continues to exert strong control over the pandemic. The growth recovery becomes self-sustaining enabling policy support to fade. Global trade lags the domestic demand recovery.

"V" for Vaccine - China's vaccination strategy proves effective strengthening the consumption and services rebound. International relations and geopolitical tensions - and with it, trade frictions - improve meaningfully.

Double-Dip - Geopolitical tensions escalate. The pandemic continues to be well-controlled but remains a threat. Net trade takes a substantial hit; foreign investment also suffers.

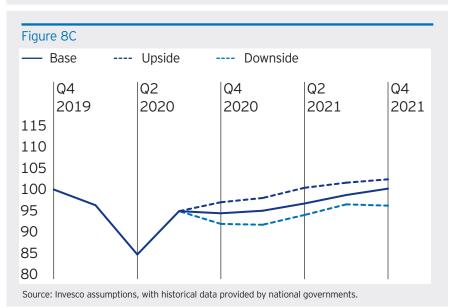


Eurozone

Base Case - Resurgence of virus, proliferating targeted lockdowns halt the recovery over the winter. Growth resumes with re-openings from Q2 and a vaccine in H2.

"V" for Vaccine - The second wave is brought under control in Q4 2020, allowing easing of lockdowns through Q1 2021. Strong fiscal policy response and an early vaccine available in H1 2021.

Double-Dip - Multiple waves of the virus return with renewed, extensive lockdowns. Risks of financial stress in the Eurozone rise. A vaccine is not available through the entirety of the forecast period.

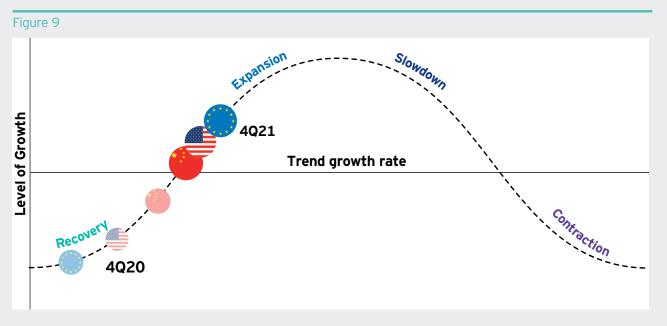






Invesco Investment Solutions - Tactical Asset Allocation: Macro Framework

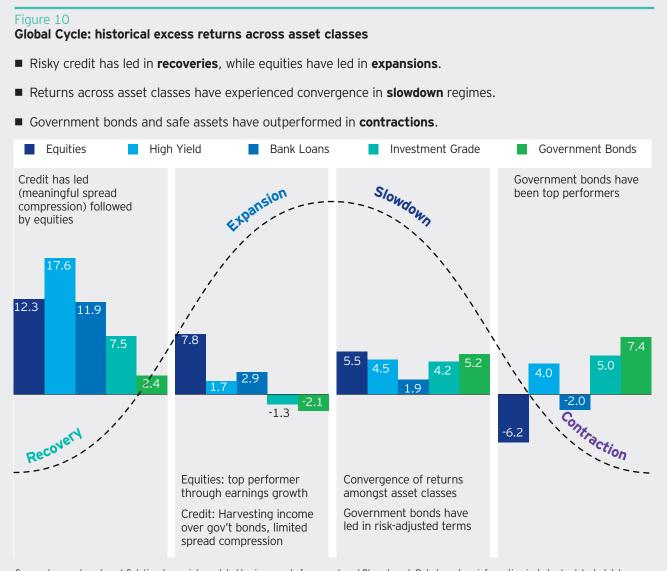
- As of Q4 2020, the world economy and all its major regions are in a **recovery regime**. However, a strong second wave of Covid-19 infections increases the likelihood that Europe, and potentially the US, may experience a double-dip contraction given selective lockdowns in parts of the economy. China has led the recovery in 2020.
- In our base case scenario we expect the world economy and all its major regions to move into an **expansion regime** by the end of 2021. Europe should experience a stronger rebound, especially versus its trend growth rate, as a result of slower growth in Q4 2020. China expected to converge to its trend growth rate.



Source: Invesco Investment Solutions' proprietary global business cycle framework mapping GMS and IFI scenario projections. For illustrative purposes only.

Invesco Investment Solutions - Tactical Asset Allocation: Macro Framework

- In the medium term, asset prices are strongly influenced by the prevailing macro regime. Asset classes, and their risk premia, perform differently in different stages of the business cycle.
- Mapping our three macro scenarios into a macro regime framework can help guide tactical asset allocation decisions and support the analysis of current developments with an historical perspective.



Source: Invesco Investment Solutions' proprietary global business cycle framework and Bloomberg L.P. Index return information includes back-tested data. Returns, whether actual or back-tested, are no guarantee of future performance. Annualized monthly returns of the defined risk premia from January 1973 - October 2020, or since asset class inception if at later date. Asset classes excess returns defined as follows: Equities = MSCI ACWI - US T-bills 3-Month, High Yield = Bloomberg Barclays HY - US T-bills 3-Month, Bank loans = Credit Suisee Leveraged Loan Index - US T-bills 3-Month, Investment Grade = Bloomberg Barclays US Corporate - US T-bills 3-Month, Government bonds = US Treasuries 7-10y - US T-bills 3-Month. For illustrative purposes only. Past performance is not a guarantee of future results. An investment cannot be made in an index.

Invesco Investment Solutions - Tactical Asset Allocation

Investing within the business cycle

Base case:


- Equities expected to outperform fixed income as growth moves above trend, the global earnings cycle recovers, and risky assets are supported by ample money supply growth. Gradual re-opening of face-to-face sectors to favor cyclicals, value and small/mid cap stocks, also supported by attractive valuations and rising bond yields. Improving risk appetite and a depreciating US dollar to drive outperformance in EM equities over developed markets. Currency and local market valuations favoring DM ex-US over US equities, also supported by cyclical outperformance in 2021, and a rotation away from growth into value sectors and regions.
- In fixed income, credit markets have room for additional spread compression and may offer attractive risk-adjusted returns. Global yield curves may steepen with gradually rising bond yields but remain well-anchored by asset purchase programs and low inflation expectations. Real assets are expected to do well with low and stable inflation.



Invesco Investment Solutions - Tactical Asset Allocation

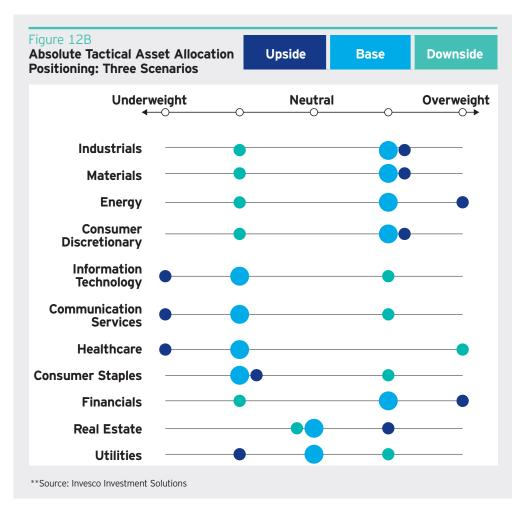
Investing in Fixed Income*

- For our base and upside scenarios, we anticipate that continued economic expansion, positive fundamentals and accommodative policies will continue to generate positive credit conditions over the next year, though returns may be limited by continued tight spreads.
- In the downside double-dip economic scenario, tight valuations would contribute to negative outcomes, particularly for lower quality credit and EM due to a related uptick in default losses.



Investing in Equities**

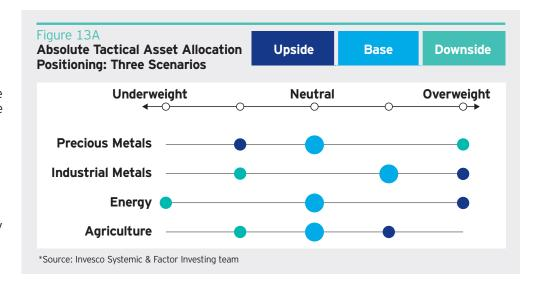
- Across scenarios, our sector allocations are a by-product of our factor/style allocations.
- In our base case scenario, we expect a rotation in favor of traditional cyclical sectors, which should benefit from a gradual re-opening of face-to-face sectors, attractive valuations and rising bond yields.
- In the upside scenario, the cyclical theme would be further boosted by additional infrastructure spending. In the downside scenario, a return to technology, healthcare and communication services is likely to prevail.



Invesco Investment Solutions - Tactical Asset Allocation

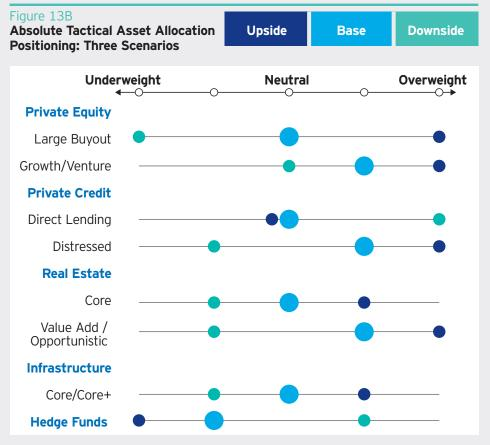
Investing in Commodities*

- Precious metals should benefit from anticipated continued low real yields and the potential for inflation and dollar weakness. The tightening supply/demand balance for Industrial metals should continue into 2021.
- Energy markets still face substantial excess inventory but suppliers have already reduced capex substantially. Agricultural markets should benefit from likely increases in Chinese demand and potential weather challenges.



Investing in Alternatives**

- In our base and upside scenarios we are constructive on opportunistic strategies poised to take advantage of recent dislocations, including distressed credit and value add real estate.
- In our downside scenario, we favor credit strategies that are more senior in the capital structure as well as hedge fund strategies with low correlations to the overall market.
- Growth and venture categories are expected to continue to outperform across a range of macroeconomic scenarios.



^{**}Source: Invesco Investment Solutions. Alternatives tactical asset valuations represent our view of which asset classes are likely poised to outperform over an approximate 3-5-year timeframe.

Important Information

This document is intended only for Professional Clients in Continental Europe (as defined below), Dubai, Jersey, Guernsey, the Isle of Man, Ireland and the UK; in Hong Kong for Professional Investors; in Japan for Qualified Institutional Investors; for Institutional/ Accredited Investors in Singapore; Qualified Institutions/Sophisticated Investors in Taiwan; in Switzerland for Qualified Investors; in New Zealand for wholesale investors (as defined in the Financial Markets Conduct Act), and in Australia, and the USA for Institutional Investors. In Canada, the document is intended only for accredited investors as defined under National Instrument 45-106. For qualified clients/ sophisticated investors only in Israel. It is not intended for and should not be distributed to, or relied upon, by the public.

For the distribution of this document, Continental Europe is defined as Austria, Belgium, Denmark, Finland, France, Germany, Greece, Hungary, Italy, Luxembourg, the Netherlands, Norway, Spain, Sweden.

This document is marketing material and is not intended as a recommendation to invest in any particular asset class, security or strategy. Regulatory requirements that require impartiality of investment/investment strategy recommendations are therefore not applicable nor are any prohibitions to trade before publication. The information provided is for illustrative purposes only, it should not be relied upon as recommendations to buy or sell securities. The opinions expressed are those of the author, are based upon current market conditions, may differ from those of other investment professionals, are subject to change without notice and are not to be construed as investment advice.

This document contains general information only and does not take into account individual objectives, taxation position or financial needs. This should not be considered a recommendation to purchase any investment product. This does not constitute a recommendation of any investment strategy for a particular investor. Investors should consult a financial professional before making any investment decisions if they are uncertain whether an investment is suitable for them. Please obtain and review all financial material carefully before investing. By accepting this document, you consent to communicate with us in English, unless you inform us otherwise. Neither Invesco Ltd. nor any of its member companies guarantee the return of capital, distribution of income or the performance of any fund or strategy.

This document may contain statements that are not purely historical in nature but are "forward-looking statements." These include, among other things, projections, forecasts and estimates. These forward-looking statements are based upon certain assumptions, some of which are described herein. Actual events are difficult to predict and may substantially differ from those assumed. All forward-looking statements included herein are based on information available on the date hereof and Invesco assumes no duty to update any forward-looking statement. Accordingly, there can be no assurance that estimates or projections can be realized, that forward-looking statements will materialize or that actual returns or results will not be materially lower than those presented.

This document is not an invitation to subscribe for shares in a fund nor is it to be construed as an offer to buy or sell any financial instruments. As with all investments, there are associated inherent risks. This document is by way of information only.

Asset management services are provided by Invesco in accordance with appropriate local legislation and regulations.

By accepting this document, you consent to communicate with us in English, unless you inform us otherwise.

Investment strategies involve numerous risks. The calculations and charts set out herein are indicative only, make certain assumptions and no guarantee is given that future performance or results will reflect the information herein. Past performance is not a guarantee of future performance.

Issuing Information

This document is issued:

- in Australia and New Zealand by Invesco Australia Limited (ABN 48 001 693 232), Level 26, 333 Collins Street, Melbourne, Victoria, 3000, which holds an Australian Financial Services Licence number 239916.
- in Canada by Invesco Canada Ltd., 5140 Yonge Street, Suite 800, Toronto, Ontario, M2N 6X7.
- in Belgium, Denmark, Finland, France, Greece, Italy, Netherlands, Spain, Sweden, Luxembourg, Norway and Portugal by Invesco Asset Management SA, 16-18 rue de Londres, 75009 Paris, France.
- in Austria and Germany by Invesco Asset Management GmbH, An der Welle 5, 60322 Frankfurt am Main, Germany.
- in Hong Kong by Invesco Hong Kong Limited 景順投資管理有限公司, 41/F, Champion Tower, Three Garden Road, Central, Hong Kong. This document has not been reviewed by the Securities and Futures Commission.
- in Japan by Invesco Asset Management (Japan) Limited, Roppongi Hills Mori Tower 14F, 6-10-1 Roppongi, Minatoku, Tokyo 106-6114; Registration Number: The Director-General of Kanto Local Finance Bureau (Kin-sho) 306; Member of the Investment Trusts Association, Japan and the Japan Investment Advisers Association.
- in Switzerland by Invesco Asset Management (Schweiz) AG, Talacker 34, 8001 Zürich, Switzerland.
- in the UK, Ireland, Dubai, Israel, Jersey, Guernsey and the Isle of Man by Invesco Asset Management Limited, Perpetual Park, Perpetual Park Drive, Henley-on-Thames, Oxfordshire, RG9 1HH, United Kingdom. Authorised and regulated by the Financial Conduct Authority.

 in the US by Invesco Advisers, Inc., Two Peachtree Pointe, 1555 Peachtree Street, N.E., Suite 1800, Atlanta, GA 30309.

Singapore

This document may not be circulated or distributed, whether directly or indirectly, to persons in Singapore other than (i) to an institutional investor under Section 304 of the Securities and Futures Act (the "SFA"), (ii) to a relevant person pursuant to Section 305(1), or any person pursuant to Section 305(2), and in accordance with the conditions specified in Section 305 of the SFA, or (iii) otherwise pursuant to, and in accordance with the conditions of, any other applicable provision of the SFA.

This document is for the sole use of the recipient on an institutional offer basis and/ or accredited investors and cannot be distributed within Singapore by way of a public offer, public advertisement or in any other means of public marketing.

- Issued in **Singapore** by Invesco Asset Management Singapore Ltd, 9 Raffles Place, #18-01 Republic Plaza, Singapore 048619.

Taiwan

This material is distributed to you in your capacity as Qualified Institutions/Sophisticated Investors. It is not intended for and should not be distributed to, or relied upon, by members of the public or retail investors.

 Issued in Taiwan by Invesco Taiwan Limited, 22F, No.1, Songzhi Road, Taipei 11047, Taiwan (0800-045-066).
 Invesco Taiwan Limited is operated and managed independently.